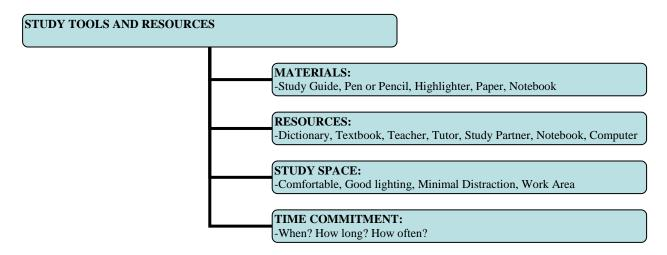
BIOLOGY EOC STUDY GUIDE

This study guide is designed to help students prepare to take the Biology End-Of-Course Test. This study guide contains tips on how to prepare for the test and some strategies students might use to perform their best during the test.

STUDY TOOLS AND RESOURCES

It is critical that when studying, students have the appropriate environment that fosters and supports positive study habits. Listed below are some suggested study tools and resources that students might consider when preparing for the EOC, during class or independently.



SUGGESTED STEPS FOR USING THE STUDY GUIDE



Become familiar with the design of the study guide. Recognize the purpose of the study guide. Take a few minutes to browse through the study guide before studying.



Find out what the EOC is and how you are expected to perform in order to be considered proficient in Biology. Frequently Asked Questions: http://www.fldoe.org/faq/default.asp?Dept=179&Cat=125



Improve your study skills and test-taking strategies. Get involved in a study group. Visit a study support website: http://www.how-to-study.com/.



Identify what the test will assess. For more information: http://fcat.fldoe.org/eoc/pdf/BiologyFL11Sp.pdf



Take a Mock EOC. Check your answers to see how well you did. Try to identify where you need to study more and what areas you might need to ask for further assistance from your teacher.

DESIGN OF THE BIOLOGY EOC

| Administration Dates: | |
|-----------------------|--|
| | |
| Administration Time: | |

PREPARING FOR THE EOC

NOTE: Preparing for the Biology EOC test will take time, effort, and practice. You cannot prepare for the Biology EOC test in one night!

In order to do your best on the Biology EOC test, it is critical that you take the time to prepare and develop study skills. First, you need to make sure that your classroom experiences and study time are used efficiently and productively. Second, it is most helpful to know some general test-taking strategies to ensure that you will achieve the best score.

Here are some important questions to ask yourself when developing your study skills. Your answers may help you define some areas in which you need to make some improvements.

- 1. How would you describe yourself as a student?
- 2. What are your study skills strengths and/or weaknesses as a student? What methods help you the most?
- 3. How do you typically prepare for a biology test?
- 4. Compare an ideal study situation (environment) to your actual study environment.
- 5. What can you change about the way you study to make your study time more productive?

Study skills can actually be divided into separate target areas: time management, organization, and active participation. Use these suggestions to help you improve your study skills and your study environment.

| TIME MANAGEMENT | ORGANIZATION | ACTIVE PARTICIPATION |
|--|---|--|
| Do you have a plan for studying? Without a plan, many students don't meet their goals. Here are some strategies to consider when developing a study plan. | Are you organized? Do you have a place to study and do you have the materials and resources you need to study? Get organized and prepared! | What is active studying? It can be anything that gets you to interact with the materials you are studying. Active studying allows you to stay more alert and be more productive while learning new information. |
| Set realistic goals for each study session Chart your progress Study for a reasonable amount of time (cramming is not recommended) Take frequent breaks Be consistent – establish a routine Study the most challenging content FIRST Build in review time at the end of each study session Evaluate your accomplishments Reward yourself | Establish a study area that has minimal distraction Gather your materials in advance; keep them ready for each study session Develop a study plan and follow it consistently Find a way to access the necessary resources (i.e., computer) | Carefully read the information and then DO something with it Mark important points with a highlighter, circle them with a red pen, write notes on them, or summarize in your own words, read out loud Ask questions; write them down and actively seek answers Create sample test questions and answer them Find a friend who is also preparing for the same test and quiz one another |

TEST-TAKING STRATEGIES

There are many test-taking strategies that you can use before and during a test to help you have the most successful testing situation possible. Here are some questions to help you take a look at your test-taking skills.

- 1. How would you describe your test-taking skills? List the strategies that you already know and use when you are taking a test.
- 2. How do you feel when you are taking a test? List test-taking behaviors you use when preparing for and taking a test that do not contribute to (but distract from) your success.
- 3. What would you like to learn about taking tests?

SUGGESTED STRATEGIES TO PREPARE FOR THE BIOLOGY EOC TEST

There are some general strategies that you can use to prepare for any test, including the Biology EOC test. These strategies include:

- Pay attention to your daily / weekly grades in your science class.
- Focus on key factors:
 - a. In which areas of science are you successful?
 - b. What has kept you from achieving higher scores?
 - c. What would you change to allow you to achieve higher scores?
- Remove or minimize any obstacles that might prevent you from studying or focusing.
- Be prepared.
- Know what standards / skills are being assessed and then practice understanding and using those skills.
- Know the difference between *reading* and *skimming*; you will need to read in detail first, skim later.
- Don't wait until the last minute. Begin early and pace yourself.

| Strategies to Use the <u>Day Before</u> the Biology EOC Test | Strategies to Use the <u>Morning of</u> the Biology EOC Test | Strategies to Use <u>During</u> the Biology EOC Test |
|--|---|---|
| Review what you have learned from the study guide. Review general test-taking strategies. Review content-specific information that shows connections and relationships (lists, diagrams, graphic organizers, etc.). Focus attention on the areas that you are most in need of improving. Read short summaries of each area to revitalize your memory. Get a good night's sleep. | Eat a good breakfast (protein = long-lasting energy). Dress appropriately (dress comfortable and in layers; hot or cold extremes can affect your performance). Arrive for the test on time. Skim notes, text, vocabulary, and/or diagrams. | Focus on the test. Block out what is going on around you. Listen carefully to directions. Budget your time. Allocate time to work on each question. Take a quick break. Put your pencil down, take a deep breath, close your eyes - one minute - then resume. Practice positive self-thinking. Mark key ideas in your test booklet and come back to them. Read each question completely. Read answer choices completely. Follow the process of selection and elimination. Check your answers when you have finished the test. |

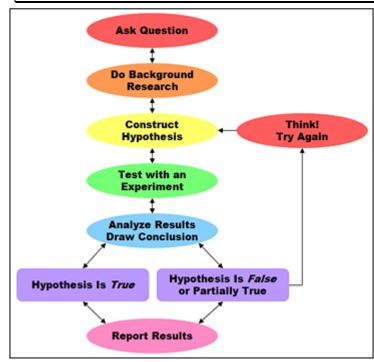
UNDERSTANDING THE BIOLOGY STANDARD COURSE OF STUDY

NOTE: Biology is a very broad subject. To provide you with the most information related to Biology, it would require hundreds of pages. This study guide provides you with some specific, summarized information that you will need to know for the Biology EOC test and it will help to facilitate your study efforts. Your Biology textbook will be your best source of additional information.

INFORMATION TO STUDY FOR THE BIOLOGY EOC TEST

(Lists, Diagrams, Graphic Organizers, Key Vocabulary, Distinctive Categories, etc.)

- Scientific Investigations
- Hypotheses, Variables, Controls, Measurement / Tools, Data, Charts / Graphs, Communication of Findings
- Inquiry Activities, Research, Statistical Techniques, Laboratory Reports, Sources of Error, Community Involvement
- Safety Procedures, Laboratory / Field Studies, Potential Hazards, Manipulate Materials / Equipment
- Analyze Reports, Scientifically Literate Viewpoint, Adequacy of Experimental Controls, Replication, Interpretations



HYPOTHESIS: tentative explanation for an observation, phenomenon, or scientific problem that can be tested by further investigation

VARIABLE: to vary or change

INDEPENDENT VARIABLE: a manipulated variable in an experiment or study whose presence or degree determines the change in the dependent variable

DEPENDENT VARIABLE: the observed variable in an experiment or study whose changes are determined by the presence or degree of one or more independent variables **CONTROL:** a standard against which other conditions can be compared in a scientific experiment

SOURCES OF ERROR IN EXPERIMENTS:

- Instrumental error (lack of calibration)
- Personal error (inaccurate observations)
- Sampling error (sample size too small or not random)
- Replication error (lack of consistency and accuracy)
- Experimental design
- Measurement error (lack of accuracy and precision)

http://www.sciencebuddies.org/mentoring/project_scientific_method.shtml

BASIC STEPS FOR AN EXPERIMENT:

- 1. plan the research including determining information sources, research subject selection, and <u>ethical</u> considerations for the proposed research and method,
- 2. <u>design the experiment</u> concentrating on the system model and the interaction of independent and dependent variables,
- 3. <u>summarize a collection of observations</u> to feature their commonality by suppressing details (<u>descriptive statistics</u>),
- 4. reach consensus about what the observations tell us about the world we observe (statistical inference),
- 5. document and present the results of the study.

TYPES OF OBSERVATIONS:

Qualitative – described by words or terms rather than numbers and including subjective descriptions in terms of variables such as color, shape, and smell; often recorded using terms, photographs, or drawings

Quantitative – numerical values derived from counts or measurements of a variable; frequently require some kind of instrument use in recording

REPLICATION OF EXPERIMENTS: WHY?

- shows how variable the response can be
- limited resources may affect results; need to determine a compromise between resources and methods
- need to show a difference between pairs of means
- reliability of results
- consistency of methods and procedures and equipment
- analysis of data and interpretation of data to form conclusions
- ability to form a scientifically literate viewpoint with valid supporting data

- Structure and Functions of Organic Molecules (carbohydrates, proteins, lipids, nucleic acids)
- Structure and Functions of Cells, Cellular Organelles, Cell Specialization, Communication Among Cells
- Cell as a Living System, Homeostasis, Cellular Transport, Energy Use and Release in Biochemical Reactions
- Structure and Function of Enzymes, Importance in Biological Systems
- Bioenergetic Reactions, Aerobic / Anaerobic Respiration, Photosynthesis

ORGANIC MOLECULES:

Organic compounds contain carbon and are found in all living things.

- Carbohydrates

major source of energy and include sugars and starches made up of carbon, hydrogen, and oxygen with a 2:1 ratio of hydrogen to oxygen plants and animals use carbohydrates for maintaining structure within the cells

- Proteins

Nitrogen-containing compounds made up of chains of amino acids 20 amino acids can combine to form a great variety of protein molecules can compose enzymes, hormones, antibodies, and structural components

- Lipids

water-insoluble (fats and oils) made up of carbon, hydrogen and oxygen; composed of glycerol and fatty acid provide insulation, store energy, cushion internal organs, found in biological membranes saturated (with hydrogen, single bonds, see example →) and unsaturated (double bonds)

- Nucleic Acids

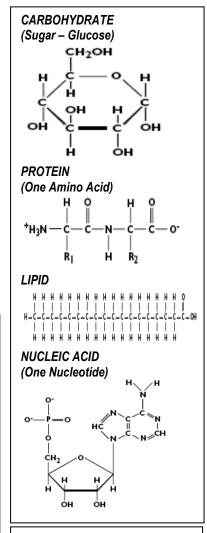
direct the instruction of proteins genetic information an organism receives from its parents two types: DNA (deoxyribonucleic acid) and RNA (ribonucleic acid)

CELL ORGANELLES:

- **Chloroplast** capture solar energy for photosynthesis (plant cells, some algae)
- Golgi Body package, distribute products
- Lysosomes digests excess products and food particles
- **Mitochondria** transform energy through respiration
- Nucleus contains DNA which controls cellular activities
- Ribosome produce proteins
- Vacuole store substances
- Cell (plasma) membrane phospholipid bilayer that protects and encloses the cell; controls transport; maintains homeostasis
- Cell wall rigid second layer that protects and encloses the cell (plant cells and some bacteria)
- Cytoplasm fluid-like substance that contains various membrane-bound structures (organelles) that perform various functions
- Endoplasmic Reticulum site of chemical reactions
 - ROUGH: contains ribosomes
 - SMOOTH: lipid production
- Cytoskeleton provides internal structure
 - MICROFILAMENTS: fibers
 - MICROTUBULES: cylinders

CELL TYPES:

- Unicellular organism that exists as a singular, independent cell
- Multicellular organism that exists as specialized groups of cells; cells are organized into tissues that perform the same function; tissues form organs and organs make up an organ system
- Prokaryote has nuclear material in the center of the cell, but is not enclosed by a nuclear membrane; no membranebound organelles; found in bacteria and blue-green bacteria
- Eukaryote contain a clearly defined nucleus enclosed by a nuclear membrane and membrane-bound organelles; found in plants, animals, fungi, and protists

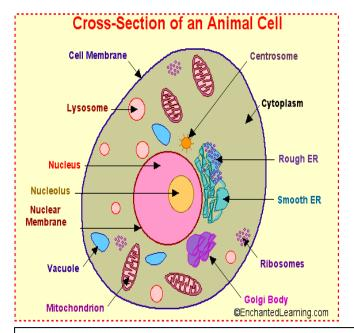


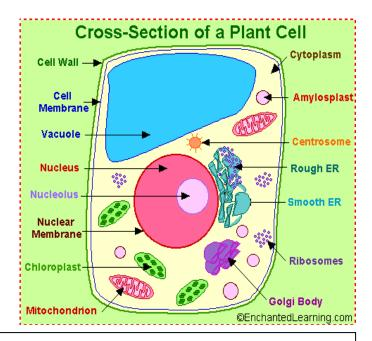
CELL THEORY:

- The cell is the basic unit of life.
- All organisms are composed of cells
- All cells come from pre-existing

CELL SPECIALIZATION:

- cells >>>> tissues >>>> organs >>>> organ systems >>>> organism
- each cell performs a specific function for each tissue or organ
- as cells mature, they shape and contents change
- as cells become specialized they may contain organelles that are NOT common to all cells (for example: plastids, cell wall, vacuole, centriole)
- design and shape of a cell is dictated by its function and the conditions under which it works
- multicellular organisms exhibit greater cellular specialization, such as red blood cells, nerve cells, and gland cells





CELL TRANSPORT:

- Passive Transport movement of substances across the plasma membrane without the use of the cell's energy (with the concentration gradient)
- 1. DIFFUSION movement of substances across the plasma membrane from an area of high concentration to an area of low concentration
- 2. OSMOSIS diffusion of water across the plasma membrane from areas of high concentration to areas of lower concentration
- 3. FACILITATED TRANSPORT a carrier molecule embedded in the plasma membrane transports a substance across the plasma membrane following the high-to-low concentration gradient
- Active Transport movement of substances across the plasma membrane that requires the use of the cell's energy and carrier molecules; substances are moving from an area of low concentration to an area of higher concentration (against the concentration gradient)
- 1. ENDOCYTOSIS large particles are brought into the cell
- 2. EXOCYTOSIS large particles leave the cell
- <u>HOMEOSTASIS</u> internal equilibrium; the plasma membrane regulates what enters and leaves the cell; a selectively permeable membrane only allows certain substances to pass through
- Effect of Concentration on a Cell
- 1. HYPOTONIC water moves in; cell bursts
- 2. HYPERTONIC water moves out; cell shrivels
- 3. ISOTONIC no net movement; cell maintains equilibrium

HOMEOSTASIS: Self-regulating mechanism that maintains internal conditions (with individual cells and within organs, systems) Example: body temperature, respiration, nutritional balance, etc. Cells communicate their needs to each other mainly through their cell membranes by releasing chemical messengers that, ultimately, tell the hypothalamus gland in the brain that a change needs to be made in the interstitial fluid. Since it is the ruler of homeostasis, the hypothalamus sends neural and chemical signals to other glands, tissues, organs, and organ systems to adjust the internal environment, the interstitial fluid, so that it is more suitable for all the cells at that particular time. And since we are always changing what we are doing, homeostasis needs to change along with our activities, both day and night. This constantly changing internal environment is the process of homeostasis.

- Negative Feedback: Glucose / Insulin levels in cells
- Positive Feedback: Blood platelets / Blood clotting

BIOCHEMICAL REACTIONS: chemical bonds are formed and broken within living things creating chemical reactions that impact the ability to maintain life and carry out life functions

- **Cellular Respiration** – food molecules are converted to energy; there are three stages to cellular respiration; the first stage is called glycolysis and is anaerobic (no oxygen is required); the next two stages are called the citric acid cycle and the electron transport chain and are aerobic (oxygen is required)

$$C_6H_{12}O_6$$
 + $6O_2$ \Rightarrow $6CO_2$ + $6H_2O$ + ENERGY (36 ATP)

- **Photosynthesis** – plant cells capture energy from the Sun and convert it into food (carbohydrates); plant cells then convert the carbohydrates into energy during cellular respiration; the ultimate source of energy for all living things is the Sun (in Chemosynthesis, organisms use sulfur or nitrogen as the main energy source)

$$6CO_2 + 6H_2O + ENERGY(from sunlight) \Rightarrow C_6H_{12}O_6 + 6O_2$$

ATP – ATP is a molecule that stores and releases the energy in its bonds when the cell needs it; removing a phosphate group (P) releases energy for chemical reactions to occur in the cell and ATP becomes ADP; when the cell has energy, the energy is stored in the bond when the phosphate group is added to the ADP

- **Fermentation** – when cells are not provided with oxygen in a timely manner, this process occurs to continue producing ATP until oxygen is available again; glucose is broken down; there are two types of fermentation

Lactic Acid Fermentation (muscle cells)

Alcoholic Fermentation (plant cells)

Glucose ⇒ Lactic Acid + 2ATP

Glucose ⇒ CO₂ + Alcohol + 2ATP

AEROBIC AND ANAEROBIC RESPIRATION:

Aerobic Respiration -

- requires the presence of oxygen
- release of energy from the breakdown of glucose (or another organic compound) in the presence of oxygen
- energy released is used to make ATP, which provides energy for bodily processes
- takes place in almost all living things

Anaerobic Respiration -

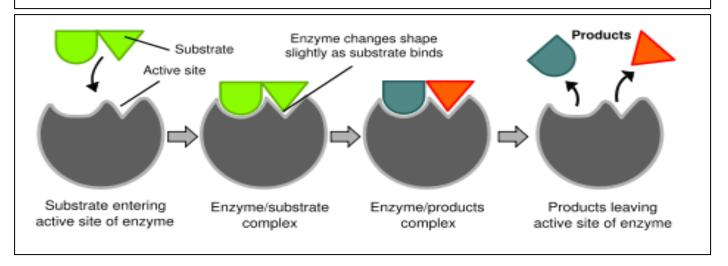
- occurs in the absence of oxygen
- breakdown of food substances in the absence of oxygen with the production of a small amount of energy
- produces less energy than aerobic respiration
- often called fermentation
- seen as an adaptation for organisms that live in environments that lack oxygen

| COMPARISON OF CELLULAR RESPIRATION, PHOTOSYNTHESIS AND CHEMOSYNTHESIS | | | | | | |
|--|---|--|--|--|--|--|
| CELLULAR RESPIRATION | <u>PHOTOSYNTHESIS</u> | <u>CHEMOSYNTHESIS</u> | | | | |
| Food Broken Down Energy from Glucose Released Carbon Dioxide given off Oxygen taken in Produces Carbon Dioxide and Water Does not require Light Occurs in ALL Living Cells Organisms often called Heterotrophs | Food Synthesized Energy from Sun stored in Glucose Carbon Dioxide taken in Oxygen given off Produces Sugars (Glucose) from PGAL Requires Light Occurs only in presence of Chlorophyll Organisms called Autotrophs | Food Synthesized Energy from Methane or Inorganic Material (ex: H gas or Hydrogen sulfide) Organisms often called chemotrophs Organisms called extremophiles Live in environments without oxygen Anaerobic Bacteria Habitats: hydrothermal vents | | | | |

ENZYMES:

Enzymes are special proteins that regulate nearly every biochemical reaction in the cell. Different reactions require different enzymes. Enzymes function to:

- Provide energy to cells
- Build new cells
- Aid in digestion
- Break down complex molecules ("substrate" = reactant)
- Catalysts (speed up chemical reactions without being used up or altered)
- Factors that affect enzymes: pH, temperature, and quantity



- Molecular Basis of Heredity, DNA Replication, Protein Synthesis (Transcription, Translation), Gene Regulation
- Characteristics of Sexual and Asexual Reproduction
- Patterns of Inheritance, Dominant / Recessive / Intermediate Traits, Multiple Alleles, Polygenic Inheritance, Sex-Linked Traits, Independent Assortment, Test Cross, Pedigrees, Punnett Squares
- Impact of Advances in Genomics on Individuals and Society, Human Genome Project, Applications of Biotechnology
- Development of Theory of Evolution by Natural Selection, Origin and History of Life, Fossil and Biochemical Evidence, Mechanisms of Evolution, Applications (Pesticides and Antibiotic Resistance)

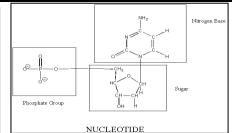
DNA & RNA:

- Nucleic acids composed of nucleotides
- Nucleotides composed of:

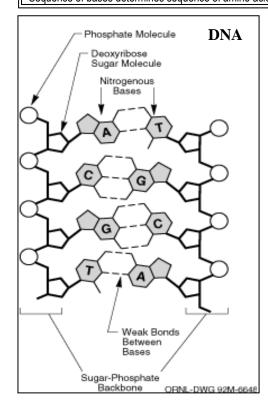
Phosphate group

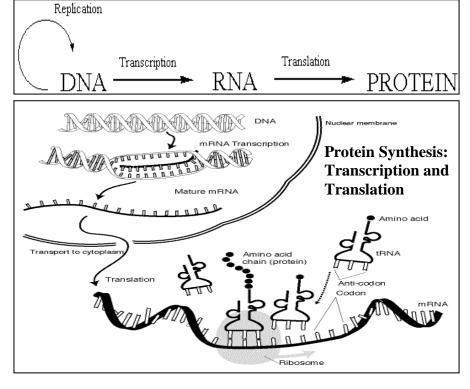
Sugar

Nitrogenous base



| COMPARISON OF DNA AND RNA | | | | |
|---|--|--|--|--|
| DNA | <u>RNA</u> | | | |
| Deoxyribonucleic acid | Ribonucleic acid | | | |
| Double-stranded, twisted helix | Single-stranded | | | |
| Never leaves the nucleus | Leaves the nucleus | | | |
| Nitrogenous bases: adenine, thymine, guanine, cytosine | Nitrogenous bases: adenine, uracil, guanine, cytosine | | | |
| (Guanine w/Cytosine, Adenine w/Thymine) | (Guanine w/Cytosine, Adenine w/Uracil) | | | |
| (Purines opposite the Pyrimidines) | Sugar: ribose | | | |
| (held together by weak hydrogen bonds) | Three major types of RNA | | | |
| Sugar: deoxyribose | (Ribosomal – rRNA; Messenger – mRNA; Transfer – tRNA) | | | |
| Controls production of all proteins | Leaves the nucleus to carry out functions in cytoplasm | | | |
| DNA Replication: | Transcription: | | | |
| (DNA unravels and each strand makes a new exact copy so that when | (mRNA is made from one strand of DNA, carries message to ribosomes) | | | |
| mitosis takes place, each cell has the exact copy of DNA) | Translation: | | | |
| DNA coiled into chromosomes in nucleus | (mRNA translated into a protein at the ribosomes; tRNA transfers amino acids | | | |
| Tiny sections of DNA are called genes | from cytoplasm to ribosomes) | | | |
| Sequence of bases determines sequence of amino acids in proteins | , | | | |





Asexual and Sexual Reproduction:

Asexual Reproduction – a single parent produces one or more identical offspring by dividing into two cells - mitosis (protists, arthropods, bacteria by binary fission, fungi, plants); produces large numbers of offspring

- offspring are clones of parents (genetically identical)
- common in unicellular organisms, good for stable environments
- budding, binary fission, conjugation
- quick process (low energy requirement) produces high number of offspring

Sexual Reproduction – pattern of reproduction that involves the production and fusion of haploid sex cells; haploid sperm from father fertilizes haploid egg from mother to make a diploid zygote that develops into a multicellular organism through mitosis

- results in genetic variation (diversity)
- common in multicellular organisms (external or internal fertilization); good for changing environments
- slow process (high energy requirement) produces low number of offspring
- meiosis = formation of sex cells (gametes)

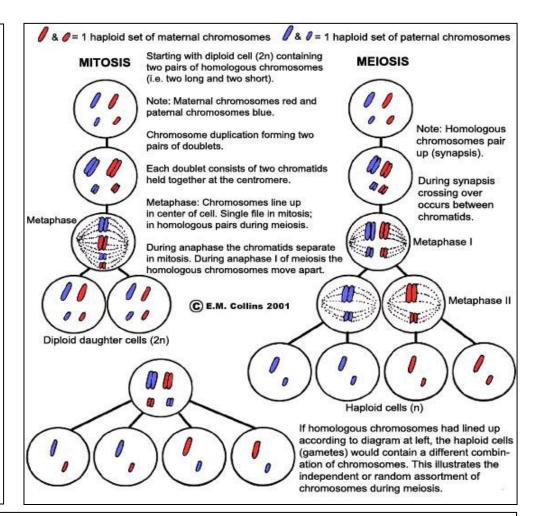
CELL DIVISION:

- process of copying and dividing the entire cell
- the cell grows, prepares for division, and then divides to form new daughter cells
- allows unicellular organisms to duplicate in a process called asexual reproduction
- allows multicellular organisms to grow, develop from a single cell into a multicellular organism, make other cells to repair and replace worn out cells
- three types: binary fission (bacteria and fungi), mitosis, and meiosis

| COMPARISON OF MITOSIS AND MEIOSIS | | | | |
|---|---|--|--|--|
| MITOSIS | <u>MEIOSIS</u> | | | |
| Cell cycle consists of interphase, mitosis, and cytokinesis Interphase – longest part of cell cycle Growth, metabolism, and preparation for division occurs Duplicates chromosomes (DNA Replication) Mitosis – division of nucleus of the cell - Prophase - duplicated chromosomes and spindle fibers appear - Metaphase – duplicated chromosomes line up randomly in center of cell between spindle fibers - Anaphase – duplicated chromosomes pulled to opposite ends of cell - Telophase – nuclear membrane forms around | Consists of two cell divisions, but only one chromosome replication (sometimes called reduction division) Each cell division consists of prophase, metaphase, anaphase, and telophase Occurs only in sex cells – to produce more sex cells (gametes) First Meiosis Division Produces cells containing ½ # of double stranded chromosomes Second Meiosis Division Results in formation of four cells Each cell w/ ½ # of single-stranded chromosomes (haploid cells) | | | |
| chromosomes at each end of cell; spindle fibers disappear; chromosomes disperse Cytokinesis – division of plasma membrane; two daughter cells result with exact genetic information (in plant cells a "cell plate" forms along the center of the cell and cuts the cell in half; cell plate forms new cell walls once the plasma membrane divides) RESULTS: Two daughter cells (body cells) Same number of chromosomes as original cell (humans = 46) Cells are diploid (human diploid # = 46 or 23 homologous pairs) | Each primary sperm cell develops into four haploid cells of equal size. As cells mature, the cells lose most of their cytoplasm and develop a long whip-like tail for movement. Egg Each primary egg cell develops into one large haploid cell and three smaller haploid cells called polar bodies. The first meiosis division produces one large cell and one polar body. The second meiosis causes the large cell to produce one egg cell and a polar body; the original smaller polar body divides into two polar bodies. The polar bodies eventually disintegrate. The final egg cell is provided with the larger supply of stored nutrients RESULTS: Four daughter cells (sex cells) ½ # of chromosomes (haploid) with genetic variation (n = 23) Sex cells combine during sexual reproduction to produce a diploid individual | | | |

GENETICS:

- branch of biology that deals with heredity
- Gregor Mendel experimented with sweet pea plants in 1800s
- Trait characteristic an individual receives from its parents
- Gene carries instructions responsible for expression of traits; a pair of inherited genes controls a trait; one member of the pair comes from each parent; often called alleles
- Homozygous two alleles of a pair are identical (BB or bb)
- Heterozygous two alleles of a pair are different (Bb); often called "hybrid"
- Dominant controlling allele; designated with a capital letter
- Recessive hidden allele; designated with lower-case letters
- Genotype genetic makeup of an organism (represented by the letters)
- Phenotype physical appearance of an organism (description of the letters)
- Monohybrid cross involving one trait
- **Dihybrid** cross involving two traits
- Punnett Square graphic organizer used to show the probable results of a genetic cross
- Pedigree graphic organizer to map genetic traits between generations
- Karyotype chart of metaphase chromosome pairs to study chromosome number / diseases
- Test Cross mating of an individual of unknown genotype with an individual of known genotype; can help to determine the unknown genotype of the parent



MENDELS LAWS OF HEREDITY:

1. Law of Dominance

- the dominant allele will prevent the recessive allele from being expressed
- recessive allele will appear when it is paired with another recessive allele in the offspring

2. Law of Segregation

- gene pairs separate when gametes (sex cells) are formed
- each gamete has only one allele of each gene pair

3. Law of Independent Assortment

- different pairs of genes <u>separate</u> <u>independently</u> of each other when gametes are formed (Anaphase II in Meiosis)

MUTATIONS:

- change in genetic code
- passed from one cell to new cells
- transmitted to offspring if occurs in sex cells
- most have no effect
- Gene Mutation change in a single gene
- Chromosome Mutation change in many genes
- Can be spontaneous or caused by environmental *mutagens* (radiation chemicals etc.)

PATTERNS OF INHERITANCE:

Sex Chromosomes

- 23rd pair of chromosomes; Males = XY; Females = XX

Sex-Linked Traits

- traits associated with particular sexes
- X-Linked Traits inherited on X chromosome from mother (ex: colorblindness, baldness, hemophilia)

Linked Traits

- genes are linked on chromosomes; genes on same chromosome are inherited together; ex: red hair and freckles
- one trait controlled by many genes (ex: hair color, eye color, skin pigment)

Multiple Alleles

- presence of more than two alleles for a trait (ex: eye color)

Polygenic Inheritance

- one trait controlled by many genes (ex: hair color, skin color); genes may be on the same or different chromosomes

Codominance

- phenotypes of both homozygous parents are produced in heterozygous offspring so that both alleles are equally expressed (ex: black chicken + white chicken = checkered chickens), (ex: sickle cell anemia)

Incomplete Dominance

- phenotype of a heterozygote is intermediate between the two homozygous parents; neither allele is dominant, but combine to display a new trait (ex: red flower + white flower = pink flower)

Dominance / Recessive ness

- observed trait is controlled by a homozygous genotype
- ex: dominance disease Huntington's; ex: recessive disease Cystic Fibrosis and Tay Sach's

SOURCES OF VARIATION:

Crossing Over

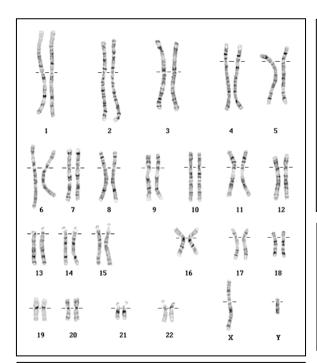
- genes from one chromosome are exchanged with genes from another chromosome
- occurs regularly during meiosis and leads to greater genetic variation
- many different phenotypes are a result of the random assortment of genes that occurs during sexual reproduction

Nondisiunction

- during meiosis, homologous pairs of chromosomes don't separate
- results in half the sex cells having an extra chromosome and the other half having one less chromosome
- if fertilization occurs with an abnormal sex cell, zygote formed will have either one extra (*trisomy*) or one less (*monosomy*) than the diploid number (ex: Down's Syndrome caused by extra 21st chromosome)

Genetic Variation

- influenced by crossing over, mutations, genetic engineering, random assortment of genes, natural selection
 - genetic variation controlled by sexual reproduction (does not occur in asexual reproduction)
- gene regulation vs. gene expression the expression of genes is regulated by turning genes on / off or amount of action
- environment can influence magnitude of gene expression (ex: improper nutrition can prevent proper bone growth)



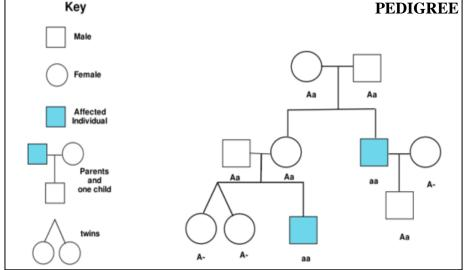
LAWS OF PROBABILITY TO PREDICT INHERITANCE:

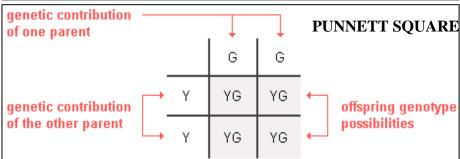
- Punnett Squares provide a shorthand way of finding expected proportions of possible genotypes and phenotypes in the offspring of a cross.
- Fertilization must occur at random
- Results are expected, not actual; results based on chance
- Results predicted by probability are more likely to be seen when there is a large number of offspring
- a **monohybrid** cross contains four boxes; a cross between two heterozygous individuals would reveal a 1:2:1 genotype ration and a 3:1 phenotype ratio in the offspring; the probability that the offspring will show a dominant phenotype is 34, or 75%
- a *dihybrid* cross contains sixteen boxes; a dihybrid cross reveals two traits for both parents; a cross between two heterozygous individuals would reveal a 9:3:3:1 phenotype ratio in the offspring

GENETIC ENGINEERING (GENOMICS):

- sometimes called biotechnology
- process of transferring a gene (DNA) from one organism to another
- Organisms with transferred gene now produce "recombined" genetic code (called "recombinant DNA")
- Ex: insulin produced through bacteria
- Ex: oil-eating bacteria
- Has application in medicine, environment, industry, agriculture, selective breeding
- Human Genome Project
- DNA Fingerprinting

KARYOTYPE: to identify gender or chromosomal abnormalities





EVIDENCE OF EVOLUTION:

- Fossils may appear in rocks, ice, amber; when fossils are arranged in order of their age, the fossil record
 provides a series of changes that occurred over time; comparison of anatomical characteristics reveals shared
 ancestry
- DNA when gene or protein sequences from organisms are arranged, species thought to be closely related based on fossil evidence are seen to be more similar than species thought to be distantly related
- Embryology embryos of different vertebrates look alike in their early stages, giving the superficial appearance of a relationship

ORIGINS OF LIFE:

Biogenesis – idea that living organisms came only from other living organisms

Spontaneous Generation – mistaken idea that life can arise from nonliving materials; sometimes called Abiogenesis

- Francesco Redi performed controlled experiments that tested spontaneous generation of maggots from decaying meat – disproved idea.
- Louis Pasteur performed controlled experiments that tested spontaneous generation of microorganisms in nutrient broth – disproved idea.

Protocells – large, ordered structure, enclosed by a membrane, that carries out some life activities, such as growth and division; name given to first living cells, possibly photosynthetic prokaryotes; may have arisen through organic evolution; eukaryotes may have arisen through endosymbiosis (symbiotic relationship between prokaryotes)

NATURAL SELECTION and THEORY OF EVOLUTION:

- proposed by Charles Darwin
- process by which organisms that are best suited to environment survive and pass genetic traits on to offspring
- has no effect on increased production of offspring, fossil formation, or changes in habitat
- adaptation organisms with the most suited traits will survive
- evolution change in a species over time (not a single individual, but the group)
- microevolution evolution that occurs within the species level; results from genetic variation and natural selection within a population
- antibiotic resistance
- pesticide resistance
- macroevolution evolution that occurs between different species; focuses on how groups of organisms change
 - <u>convergent evolution</u> two species evolve similarly
 - <u>divergent evolution</u> a group of species evolve differently
 - <u>adaptive radiation</u> a group of species adapt separately to environments
 - speciation formation of a new species
 - geographic isolation physical barrier divides a population, results in individuals that cannot mate, leads to a new species
- reproductive isolation genetic mutation or behavioral change prevent mating

- Classification of Organisms according to Evolutionary Relationships, Historical Development and Changing Nature of Classification Systems, Eukaryotic vs. Prokaryotic Organics, Eukaryotic Kingdoms, Dichotomous Keys
- Processes by which Organisms or Representative Groups accomplish Essential Life Functions
- Adaptations affecting Survival and Reproduction, Structural Adaptations in Plants and Animals, Disease-Causing Viruses and Microorganisms, Co-Evolution
- Interactive Role of Internal / External Factors in Health and Disease, Genetics, Immune Response, Nutrition, Parasites, Toxins
- Patterns of Animal Behavior as Adaptations to the Environment, Innate / Learned Behavior

CLASSIFICATION:

- process in understanding how organisms are related and how they are different
- taxonomy branch of biology that studies grouping and naming of organisms
- history of classification systems
 - 4th Century B.C., Aristotle proposed two groups (plants and animals) and used common names for identification, based on "blood" and "bloodless"
 - early 1700s, Carolus Linnaeus developed a system based on physical characteristics
 - two kingdoms (plants and animals)
 - developed "genus" and "species"
 - designed system of naming called **binomial nomenclature** ("two names") which gave each organism two names, a genus and a species, Genus always capitalized, both should be underlined or italicized
- Six kingdoms: Archaebacteria, Eubacteria), Protista, Fungi, Plantae, and Animalia
- a dichotomous key is a tool used to identify organisms by using pairs of contrasting characteristics
- basis of current classification: phylogeny, DNA / biochemical analysis, embryology, morphology, Phylogenetic trees

LEVELS OF CLASSIFICATION:

- Kingdom
- Phylum
- Class
- Order
- Family
- Genus
- Species

CLASSIFICATION OF HUMANS:

Kingdom Animalia (multicellular organisms that eat food)

Phylum Chordata (dorsal hollow nerve cord, notochord, pharyngeal slits)

Class Mammalia (hair, mammary glands, endothermy, four-chambered heart)

Order Primates (nails, clavicle, orbits encircled with bone, enlarged cerebrum, opposable digits)

Family Homidae (bipedal – walk erect on two feet, advanced tool use)

Genus *Homo* ("human" like)

Species Homo sapiens

COMPARISON OF EUKARYOTE TO PROKARYOTE:

<u>Prokaryote</u> – has nuclear material in the center of the cell, but is not enclosed by a nuclear membrane; no membrane bound organelles; examples: bacteria and blue-green algae

<u>Eukaryote</u> – contain a clearly defined nucleus enclosed by a nuclear membrane and membrane bound organelles; examples: plants, animals, fungi, and protists

| COMPARISON OF KINGDOM CHARACTERISTICS | | | | | |
|---------------------------------------|------------------------|----------------------------|----------------------------|----------------------|--|
| MONERA | PROTISTA | FUNGI | PLANTAE | ANIMALIA | |
| Bacteria | Protists | Eukaryote | Eukaryote | Eukaryote | |
| Prokaryote | Eukaryote | Multicelluar | Multicellular | Multicellular | |
| Unicellular, colonial | Unicellular | Aerobic | Aerobic | Aerobic | |
| Aerobic / anaerobic | Multicellular | Decomposer | Producer | Consumer | |
| Decomposer | Aerobic | Lack chlorophyll | Photosynthesis | Cellular respiration | |
| Heterotrophic | Pathogenic / parasitic | Pathogenic | Cell wall (cellulose) | Invertebrates | |
| Photosynthetic (some) | Animal-like (protozoa) | Saprophytic / parasitic | Vascular system, seeds | Vertebrates | |
| Chemosynthetic (some) | Plant-like (algae) | Medicinal, food source | Poisonous | Symmetry | |
| Pathogenic | Medicinal, food source | Heterotrophic | Medicinal, food source | | |
| Medicinal | Mobile | Sexual / asexual | Alternation of generations | Ex: Homo sapiens | |
| Classified by shape | Ex: amoeba | Alternation of generations | Roots, stems, leaves | · | |
| Binary fission | | Often symbiotic with algae | Pollination(fertilization) | | |
| Vaccines, antibiotics | | Ex: mushroom | Germination | | |
| Ex: streptococcus | | | Ex: oak | | |

Note: Current classification systems reveal six kingdoms, where Monerans are divided into <u>Archaebacteria (ancient bacteria, anaerobic nature)</u> and <u>Eubacteria (true bacteria, aerobic nature)</u>.

VIRUSES:

Note: Viruses are not considered living organisms!

- composed of a nucleic acid surrounded by a protein coat
- use living cells to replicate viral nucleic acid
- infects a living cell when the virus injects its nucleic acid into the host cell; the viral nucleic acid replicates and makes more viruses
- two processes to infect host cells: the lytic cycle and the lysogenic cycle
- lytic: virus attached to host cell injects its nucleic acid into host; nucleic acid is immediately replicated; host bursts; releases virus
- **İysogenic:** host infected but does not immediately die; viral DNA is replicated along with host DNA; virus becomes dormant; spontaneously enters lytic cycle and cell bursts may be years later
- viruses can infect animals, plants, and bacteria
- viruses do not respond to drug treatment
- immunity must be acquired naturally or from vaccinations

DICHOTOMOUS KEYS:

- device used to aid in identifying a biological specimen
- offers two alternatives at each juncture, each choice determining the next step; breaks down subgroups by their evolutionary relationships
- can be used for field identification of species, as found in field guides by focusing on practical characteristics

Example:

- 1. Leaves usually without teeth or lobes: 2
- 1. Leaves usually with teeth or lobes: 5
- 2. Leaves evergreen: 3
- 2. Leaves not evergreen: 4
- 3. Mature plant a large tree Southern live oak Quercus virginiana
- 3. Mature plant a small shrub Dwarf live oak Quercus minima
- 4. Leaf narrow, about 4-6 times as long as broad Willow oak Quercus phellos
- 4. Leaf broad, about 2-3 times as long as broad Shingle oak Quercus imbricaria
- 5. Lobes or teeth bristle-tipped: 6
- 5. Lobes or teeth rounded or blunt-pointed, no bristles: 7
- 6. Leaves mostly with 3 lobes Blackjack oak Quercus marilandica
- 6. Leaves mostly with 7-9 lobes Northern red oak Quercus rubra
- 7. Leaves with 5-9 deep lobes White oak Quercus alba
- 7. Leaves with 21-27 shallow lobes Swamp chestnut oak Quercus prinus

Source: Wikipedia (http://en.wikipedia.org/wiki/Dichotomous key)

PLANTS Spore-Producing Plants

Nonvascular, produce spores

Remain small- absorb water by osmosis

Sperm swim to fertilize eggs

Live in moist environments

Reproduce sexually

Alternation of Generations

(You see the gametophyte generation)

Mosses and liverworts

Vascular Plants

Two types of vascular tissue

Xylem – transports water and minerals (UP)

Phloem – transports sugars (DOWN)

Produce spores

Club mosses, horsetails, ferns

Require water for reproduction

Alternation of Generations

(you see the sporophyte generation)

Seed Producing Vascular Plants

Vascular, Produce seeds

Seed = embryo protected by a seed coat

Two groups based on reproduction

Gymnosperms - cone-bearing

Angiosperms – flowering

- monocots (corn) and dicots (flowers)

Roots - anchor, absorb water, store food

Stems - support, transport

Leaves – photosynthesis, produces food Adaptations – seed, pollen, fruit, flowers Pollination – fertilization, germination

INVERTEBRATES

Three types of symmetry *No symmetry (disorganized)*

Radial symmetry (around a central point)

Bilateral symmetry (equal on both sides)

Specialized bodily functions

No backbone, usually outer covering

(exoskeleton)

May be hydrostatic (water-based, aquatic)

Sponges (Porifera)

No symmetry

Cnidarians (Coelenterata)

Jellyfish, hydrostatic, radial symmetry Specialized stinging cells in tentacles

Flatworms (Platyhelminthes)

Leeches, bilateral symmetry

Suckers for removing fluids from host

Roundworms (Nematoda)

Parasites, radial symmetry

Segmented worms

earthworms

decomposers

Mollusks (Mollusca)

Clams, oysters (bivalves)

Hard outer shell (calcium carbonate)

Food source

Arthropods (Arthropoda)

Crabs, insects (segmented body) Pollinators, bilateral symmetry

Echinoderms (Echinodermata)

starfish

radial symmetry

VERTEBRATES

Have a coelom (true body cavity) Skeletal systems (endoskeleton)

Strong, flexible backbone (support)

Bilateral symmetry

Aquatic or terrestrial environments

Organized systems

Jawless fishes

Lampreys

Cartilaginous fishes

Sharks, cartilage

Bony fishes

Bass, trout

Scales, paired fins, gills, bone

External fertilization

Amphibians

Salamanders, frogs

Moist skin and lack scales

Have gills as young, lungs and limbs as adults

External fertilization

Reptiles

Snakes, turtles

Dry, scaly skin

Internal fertilization

Terrestrial eggs (leathery shells)

Developed lungs, strong limbs

Birds

Hawks, eagles, robin

Feathers, hollow bones, strong muscles

Efficient heart and lungs for flying

Internal fertilization (terrestrial amniotic egg)

Mammals

Humans, monkeys, whales

Hair or fur

Internal fertilization (internal development)

| | REPRESENTATIVE GROUPS AND ESSENTIAL LIFE FUNCTIONS | | | | | | | |
|---------------------------|--|---|---|---|-------------------------------------|---|---|---------------------------|
| | Unicellular Protists | Annelid Worms | Insects | Amphibians | Mammals | Nonvascular Plants | Angiosperms | Gymnosperms |
| Transport | Diffusion | Closed Circulatory System | Open Circulatory System | Closed Circulatory 3 Chambers | Closed Circulatory 4 Chambers | NO Xylem NO Phloem | Xylem and Phlo Transpiration, C Absorption | |
| Excretion | Pinocytosis Phagocytosis Diffusion | Coelom with Septa | Malpighian Tubes | Cloaca Cloaca Vent | Kidneys Bladder Anus | | Transpiration (water) Photosynthesis (carbon dioxide) | |
| Respiration | Aerobic Mitochondria Photosynthesis | Skin Blood Vessels | Tracheal Tubes | Gills Lungs Moist Skin | Lungs | | ration in Mitochon n, Burn Glucose | dria |
| Regulation | Flagella, Cilia Pseudopodia Eyespot | Nerve Cord Lateral Nerves Vascular System | Brain, Ventral Nerve Cord | Ectotherms | Endotherm Brain Neocortex | NO Roots NO Stems NO Leaves | Roots, Stems and Stracheids and St. Members | |
| Nutrition Filter Feeders> | Internal Digestion (Pinocytosis) | Filter Feeders Scavengers Deposit Feeders | CoEvolution with Plants for Pollination | Carnivores Attached Tongue | Herbivores Carnivores | Water and Sugars (Photosynthesis) Nitrogen Sunlight | | |
| Synthesis | Form Cysts Starch Spores | Regeneration | Honey, Wax, Silk, Lacquer, etc. | Glandular Secretions (Poison) | Sweat Milk | Glucose | Glucose Seeds Flowers | Glucose Seeds Cones |
| Reproduction | Sexual Asexual | Asexual (fission) Sexual (hermaphrodite) | Sexual Ovoviviparous Viviparous | Sexual Direct Development | Sexual | Sexual Asexual Alternation of | Generations (AoG |) |
| Growth and Development | Spores (AoG) Water Bases Habitat | True Segmentation Replication | Eggs Metamorphosis | Eggs in Jelly Tadpole Stage Metamorphosis | Placenta Eggs (few) | Water Based Habitat | Land Based Flowers | Land Based Cones |

| MAJOR SYSTEMS AND ORGANS | | | | |
|--------------------------|---|--|--|--|
| SYSTEM | FUNCTION BASIC ORGANS, AND STRUCTURAL PARTS | | | |
| Circulatory | Transports nutrients, fluids, gases | Heart, veins, arteries | | |
| Digestive | Breaks down food into essential nutrients | Mouth, esophagus, stomach, intestines | | |
| Endocrine | Controls body functions through hormones | Glands which secrete hormones | | |
| Excretory | Removes cellular wastes from the blood | Bladder, kidneys, urethra | | |
| Immune | Protects the body against invading organisms | White blood cells | | |
| Integumentary | Protects the body by forming the body's outer layer | Skin, hair, nails | | |
| Muscular | Moves the body with the help of the skeletal system Muscles | | | |
| Skeletal | Supports the body internally | Bones, cartilage, ligaments, tendons | | |
| Nervous | Coordinates sensory input with motor output | Brain, spinal cord, sense organs | | |
| Reproductive | Provides a means of producing offspring | Testes (male), ovaries and uterus (female) | | |
| Respiratory | Controls the exchange of gases | Nose, pharynx, larynx, trachea, bronchi, lungs | | |

REPRODUCTION, GROWTH, DEVELOPMENT:

Reproduction – production of offspring by an organism; a characteristic of all living things (can be sexual or asexual); exists for the continuation of the species, not the individual

Growth – increase in the amount of living material and formation of new structures in an organism; a characteristic of all living things; ex: getting bigger, growing muscle, longer bones, etc.

Development – all the changes that take place during the life of an organism; a characteristic of all living things; ex: infancy, youth, puberty, adulthood, death

DISEASE CAUSING MICROORGANISMS:

- Microorganisms are living organisms, usually unicellular bacteria, than can only be seen with a microscope.
- Benefits of microorganisms: help us to digest food, encourage normal development of the immune system, fight off bad organisms
- Microbes (or pathogens) include viruses, bacteria, fungi, and parasites, which cause disease when our immune system can't fight them
- Microorganisms can be identified based on their size, shape, color, ability to form colonies, etc.
- Process of growing the organism is called a culture, and can be used to test sensitivity of organisms to various antibiotics which will help a doctor determine which drug to use in treating an infection.
- An infectious disease in humans occurs when balance is disturbed by: exposure to an organism, normal microorganisms in the body become pathogenic, or the human immune system does not act fast enough or strong enough.
- Most common areas on the body for microorganisms: skin, mouth, upper airway, intestine, genitals

EXAMPLES OF INFECTIOUS ORGANISMS:

- Bacteria - microscopic, single celled

Streptococcus pyogenes (strep throat)
Escherichia coli (urinary tract or intestinal infection)

- Viruses - cannot reproduce on its own (invades a host cell)

Varicella zoster (chicken pox) Rhinovirus (common cold)

- Fungi – yeasts, molds, mushrooms

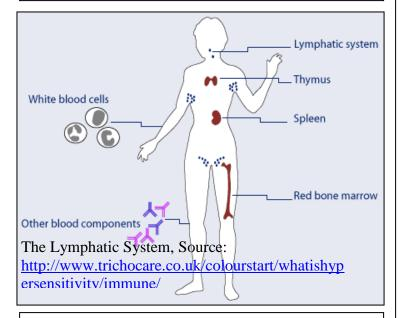
Candida albicans (yeast infection)

Tinea pedis (athlete's foot)

- **Parasites** – organism such as a worm or single celled animal (**protozoan**) that survive by living inside another organism (host)

Enterobius vermicularis (pinworm)

Plasmodium falciparum (malaria)



ANTIBIOTIC RESISTANCE:

- some bacteria are resistant to antibiotics because they have enzymes that can destroy the antibiotics or because of genetic mutation that allow them to grow despite the antibiotics
- increasing numbers of microorganisms have become resistant to antibiotics are violent and untreatable, now called "superbugs"
- overuse of antibiotics has led to the development of resistant bacteria

How can you prevent the spread of antibiotic resistance?

- avoid antibiotics unless they are clearly needed
- do not take antibiotics without the advice of a doctor
- take the full course of prescription
- do not save antibiotics for later
- do not demand antibiotics from the doctor

ANIMAL BEHAVIORAL ADAPTATIONS:

Behavior - animal's response to a stimulus

Innate behavior - instinct; influenced by genes

Ex: bird defending its nest

Learned behavior - changed by experience

Ex: training a pet to respond to a specific name

Social behavior - interactions between members of the same species

Ex: mating and caring for offspring

Territorial behavior – organisms defend an area to keep out other organisms (ex: animal marking trees)

Reflex - automatic, neuromuscular action (ex: knee jerk)

Taxis - response to a directional stimulus; organism is motile

DEFENSES AGAINST INFECTION:

First Line of Immune Defense:

- <u>Physical Barriers</u> skin, mucous membranes (linings of the mouth, nose, eyelids), airways, stomach acid, pancreatic enzymes, bile, intestinal secretions, urinary secretions **Second Line of Immune Defense:**
- <u>Blood</u> increasing the number of certain types of white blood cells that engulf and destroy invading microorganisms
- Inflammation release or substances from damaged tissue isolates area to attack and kill invaders and dispose of dead and damaged tissue, and to begin repair; blood supply increases which brings more white blood cells to swollen area
- <u>Fever</u> body temperature increases to enhance defense ability (controlled by hypothalamus in brain); causes shivers, chills, body aches; normal body temperature is 98.6°F, a fever is considered higher then 100°F.

Third Line of Immune Defense:

- Immune Response immune system responds by producing substances that attack invaders (ex: killer T cells, phagocytes) and the immune system produces antibodies that attach to and immobilize the invader to kill it; antibodies will "remember" the infectious organism so it will kill it upon next exposure; immune system is present all over the body and tightly bound to blood and lymph systems; tissues and cells that provide antibodies include red bone marrow, thymus, spleen, circulating lymphatic system, and white blood cells.
- There are two types of immunity:
- *Natural Immunity* created by body's natural physical barriers or in the form of antibodies passed from mother to child
- Acquired Immunity created by exposure to a specific microorganism, which is "remembered" by the body's immune system Immunization body's ability to fight off certain organisms is stimulated or enhanced
- 1. Active Immunization contain either noninfectious fragments or whole pieces of bacteria or viruses that have been weakened so they will not cause infection but will instead cause the production of antibodies (vaccination)
- 2. Passive Immunization antibodies against a specific infectious organism are given directly to the person (vaccine may not be available)

External Defenses:

- Antibiotics organic substances synthesized by microorganisms or at a lab used to treat infectious diseases or to prevent them; each antibiotic is specific to a certain bacteria; can be administered by mouth, vein, or muscle
- <u>Hygiene</u> keeping a clean environment that limits exposure to infected bodily fluids, decomposing material, or infected people will prevent the spread of infection

CIRCADIAN RHYTHMS AND RHYTHMIC BEHAVIOR:

- 24 hour cycle in plants, animals, fungi, and bacteria
- Biological rhythms can be daily, weekly, seasonal, annual
- Can be influenced by external factors such as sunlight and temperature
- Rhythmic behavior can be passed through genes to offspring
- Include behaviors such as sleeping, eating, brainwave activity, hormone production, cell regeneration, mating and sexual reproduction, hibernation, estivation, etc.

ADAPTIVE RESPONSES:

- **Mimicry** structural adaptation that allows one species to resemble another species; may provide protection from predators
- Camouflage structural adaptation that enables species to blend with their surroundings; allows a species to avoid detection
- Migration instinctive seasonal movements of animals from place to place
 Emigration movement of individuals from a population; leaving the
- population
 - Immigration movement of individuals into a population
- **Hibernation** state of reduced metabolism occurring in animals that sleep during parts of cold winter months; an animal's temperature drops, oxygen consumption decreases, and breathing rate declines
- **Estivation** state of reduced metabolism that occurs in animals living in conditions of intense heat
- **Mating / Reproduction –** production of offspring for the survival of the species; can be seasonally scheduled

PLANT TROPISM:

Growth responses that result in curvature of plant organs towards or away from stimuli due to different rates of elongation

Geotropism – response to gravity; roots have positive geotropism; stems have negative geotropism

Phototropism – response to light (leaves)

Hydrotropism – response to water (roots)

Thigmotropism – response to touch (venus flytrap)

Chemotropism – response to chemicals

- Interrelationships among Organisms / Populations / Communities / Ecosystems, Techniques of Field Ecology, Abiotic / Biotic Factors, Carrying Capacity
- Flow of Energy and Cycling of Matter in the Ecosystem, Relationship of Carbon Cycle to Photosynthesis and Respiration, Trophic Levels, Direction and Efficiency of Energy Transfer
- Human Population and its Impact on Local Ecosystems and Global Environments, Historic and Potential Changes in Population, Factors associated with Population Change, Climate Change, Resource Use, Sustainable Practices / Stewardship

ENERGY FLOW IN AN ECOSYSTEM

SUN >>>> GRASS >>>> MICE >>>>> HAWK

Sunlight is the main energy source for living things. Energy flows through an ecosystem from the sun to organisms within the ecosystem in one direction. Two main groups of organisms in the ecosystem are the producers and consumers.

Producers – autotrophs, use sun's energy to make their own food, plants (grass)

Consumers – heterotrophs, cannot make their own food, eat other living things to get their energy (mice- primary consumers; and hawk-secondary consumer)

STRUCTURE OF AN ECOSYSTEM

Organism >>>> Species >>>> Population >>>> Community >>>> Ecosystem >>>> Environment
Species – group of organisms that can interbreed
Community – groups of interacting populations
Habitat – place where an organism lives
Niche – organism's role within its habitat

| GROUPS OF ORGANISMS | | | | | |
|---------------------|---------------------------|------------------|--|--|--|
| Consumer | Energy Source | Example | | | |
| Herbivore | Eat plants | Deer | | | |
| Carnivore | Eat other animals | Lion | | | |
| Omnivore | Eat plants and animals | Human | | | |
| Decomposer | Break down dead organisms | Bacteria & Fungi | | | |

SYMBIOTIC RELATIONSHIPS:

Symbiosis – permanent, close association between one or more organisms of different species

Mutualism – a symbiotic relationship in which both species benefit (ex: in subtropical regions, ants protect acacia trees by fighting invaders, acacia tree provides nectar to ants)

Commensalism – symbiotic relationship in which one species benefits and the other species is neither harmed nor benefited (ex: Spanish moss grows on and hangs from limbs of trees, but does not obtain any nutrients from tree, nor harm the tree)

Parasitism – symbiotic relationship in which one organism benefits at the expense of another, usually another species (ex: parasites such as bacteria, roundworms, tapeworms live in the intestines of organisms to obtain nutrients and reproduce, but cause disease in the organisms)

FOOD CHAIN:

- Path of energy from producer to consumer
- Each level is called a trophic level (trophic = energy)
- Approximately 10% energy is transferred to next level
- 90% used for personal metabolism and development

FOOD WEB:

- Interconnected food chains
- Shows all possible feeding relationships at each trophic level in a community

ECOLOGICAL PYRAMID:

- Representation of energy transfer
- Pyramid of Energy each level represents energy available at that level, 90% decline
- Pyramid of Biomass each level represents amount level above needs to consume
 - Pyramid of Numbers each level represents number of organisms consumed by level above it

SOME EXAMPLES OF ENVIRONMENTAL LIMITING FACTORS

Biotic (living) Abiotic (nonliving)

Plants Climate
Animals Light
Bacteria Soil
Prey Water
Food Sources (Nutrients) Pollution

SPECIES / POPULATION SURVIVAL:

- Natural Selection mechanism for change in populations; occurs when organisms with favorable variations survive, reproduce, and pass their variations to the next generation; "survival of the fittest"
- Adaptation (Behavioral or Physiological) evolution of a structure, behavior, or internal process that enables an organism to respond to environmental factors and live to produce offspring
- Limiting Factors (Environmental) any biotic or abiotic factor that restricts the existence, numbers, reproduction, or distribution of organisms
- Genetic Mutations any change or random error in a DNA sequence (one gene or many; somatic cells or gametes)
- Biodiversity variety of life in an area; usually measured as the number of species that live in an area
- Evolution (Macroevolution vs. Microevolution) gradual change in a species through adaptations over time
- Endangered Species number of individuals in the species falls so low that extinction is possible
- Extinction disappearance of a species when the last of its members die

CHARACTERISTICS OF LIVING THINGS:

- require food for energy to carry out life processes
- use energy to maintain homeostasis
- respond to stimuli in the environment
- grow and develop
- reproduce similar offspring
- pass genetic information to their offspring
- composed of cells
- composed of organic based compounds

ALTERNATION OF GENERATIONS:

 type of life cycle found in some algae, fungi, and all plants where an organism alternates between a haploid (n) gametophyte generation and a diploid (2n) sporophyte generation

CYCLES:

(Matter cannot be created nor destroyed, but can be converted/recycled to other forms)

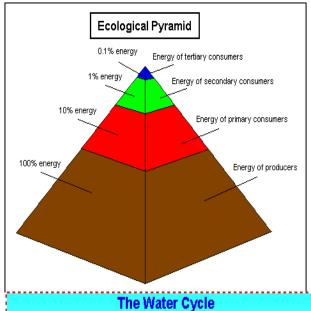
Water Cycle – water is recycled through evaporation, condensation, precipitation, runoff, groundwater, aquifers, respiration, transpiration, excretion, decomposition

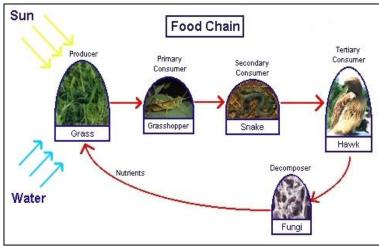
Nitrogen Cycle – producers take in nitrogen compounds in soil and pass to consumers that consume the producers; decomposers (bacteria) break down nitrogen compounds and release nitrogen gas to air or usable nitrogen so the soil

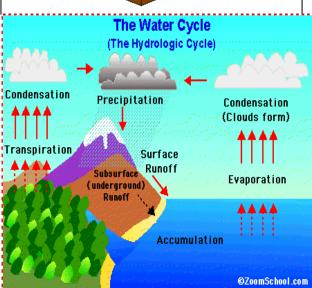
Carbon Cycle – carbon is recycled through respiration, photosynthesis, fuel combustion, decomposition; carbon can be atmospheric or dissolved, or can be found in organic compounds within the body

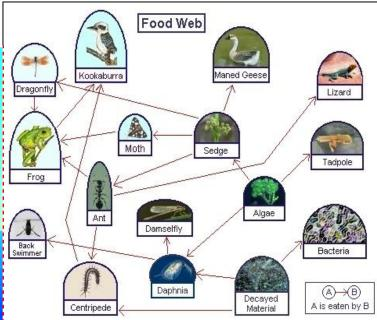
ECOLOGY FIELD STUDY:

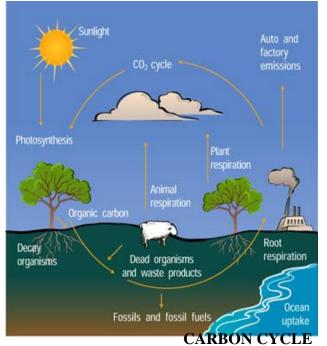
- using specific methods and procedures to study plants and animals in their natural setting, and to observe interrelationships of living and non-living factors in a specific habitat
- observations might include: temperature recordings, location, soil description, number and kinds of plants and animals, food source(s), rainfall amount, change in growth, interactions between organisms, identification of organisms into genus and species, temperature variations from morning to afternoon to night, light levels (at different times of day), sound levels (at different times of day), photographs, diagrams of levels (ground level, canopy level, etc.) and the animals and plants at each level, water sampling, quadrant studies, graphs of growth
- field study requires the collection of data and the analysis of data through graphs, charts, diagrams, etc.
- field study also requires the recording of all observations, data, etc. into a legitimate field notebook that would include personal interpretations, photographs, newspaper clippings, etc.

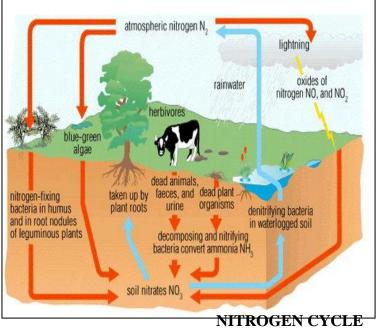












TYPES OF ECOSYSTEMS (BIOMES):

AQUATIC: based on flow, depth, temperature, chemistry **TERRESTRIAL:** based on geography, rainfall.

temperature

Tropical Rain Forest – significant diversity, warm, moist **Savanna** – grassland with isolated trees, warm yearround, consistent rainfall, borders deserts

Desert – hot, dry, minimal rainfall, middle latitudes **Temperate Grassland** – variety of grasses, cold winters, warm summers, seasonal rainfall, borders savannas

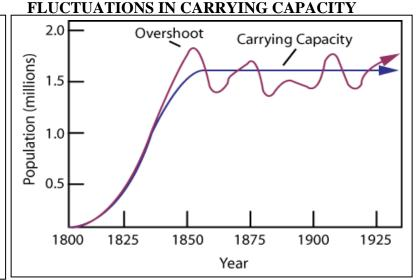
Temperate Forest – deciduous, seasonal growth and weather patterns

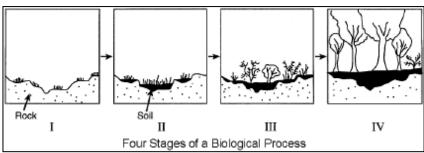
Taiga - coniferous, borders tundra

Tundra - cold, frozen

Marine - oceans, saltwater, large diversity

Freshwater - lakes, streams, lower diversity





SUCCESSION:

- orderly, natural changes, and species replacements that take place in communities of an ecosystem over time *Primary Succession* – colonization of barren land by pioneer organisms (soil must be developed) *Secondary Succession* – sequence of changes that take place after a community is disrupted by natural disasters or human actions (soil already present)

IMPACT OF HUMANS ON THE ENVIRONMENT:

- caused extinction of species through hunting, fishing, agriculture, industry, urban development
- growing population = greater demands on environment
- affected quality and quantity of land, air, water resources
- Pollution = pollutants
- Air Pollution = smog, acid rain, dust, smoke, gases, fog, carbon dioxide
- Water Pollution = sewers, industry, farms, homes, chemical waste, fertilizer, dirty dish water
- Land Pollution = landfills, dumpsites, runoff, negligence, urban wastes

CONSERVATION EFFORTS:

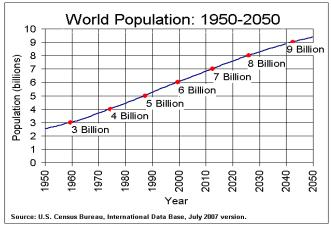
- conserve energy resources
- protect and conserve material resources
- control pollution (recapture wastes, carpooling, solid waste neutralization)
- wildlife conservation protect animals from habitat loss, overhunting, pollution
- reduce, reuse, recycle programs
- sanitation and waste disposal programs

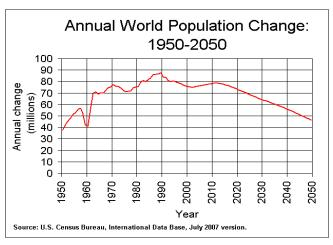
CRITICAL ISSUES:

- Global Warming, Pesticides, Population Growth

FACTORS THAT AFFECT POPULATION CHANGE:

- natural increase of a population depends on the number of births and deaths
- if births outnumber deaths, there will be an increase in population
- growth rate of a population measured in terms of birth rate (number of births per 1000 people per year) and death rate (number of deaths per 1000 people per year)
- fertility rates (number of babies), life expectancy, migration / immigration also contribute to population change
- study of population is called demography; a census is a measure of the population at a particular time





FACTORS THAT AFFECT CLIMATE CHANGE:

- distance from the sea
- ocean currents
- Direction of prevailing winds
- relief (altitude / mountains)
- proximity to the equator
- El Nino phenomenon
- human population growth
- pollution
- industry

FACTORS THAT AFFECT RESOURCE USE AND SUSTAINABILITY:

- population count
- number of producers and consumers
- percapita consumption
- rate of industrial, urban, and infrastructure development
- wealth of country / municipality
- amount of precipitation
- renewable or nonrenewable status
- pollution / degradation of land
- industry, manufacturing, commercialism

- recycling programs

- conservation programs
- substitution programs

oub

Good Luck and Good Testing! ©

Additional Resources used to develop this study guide (other than those already listed or the textbook):

- 1. www.dictionary.com
- 2. www.wikipedia.org
- 3. http://www.utas.edu.au/sciencelinks/exdesign
- 4. http://www.accessexcellence.org/
- 5. www.reference.com